ROBOT FACTORY PROGRAM

MARIE JULIA BOLLANSÉE



Sheepswool = resource

Knitting = Coustruction

A.S. = Artificial Spirituality


Che torpoulin = reachy made

Activate themaneness = tousk

ROBOT FACTORY

MARIE JULIA BOLLANSÉE

program for a performance M HKA, Museum Hedendaagse Kunst Antwerpen November 17, 2016, from11 A.M. until 8 P.M.





TORSO / BODY

MAKE (24) stitches on 4 vecolles M°6)

170m roundknitting for the thighs

2) CAST OF ASTITCHES ON the Spot

3) MARK the middle of the thighs two put the GO STITCHES IN 1 CIRCLE.

BIPS: +4 STITCHES ONTHE BACK
PUBIC BONE: +2 STITCHES below the bellie
KNIT 8 cm for bellie and bips

3 HIPS: MINDER 6 STITCHES

6) STRAIGHT HHEAD


3 SHOULDERS + 6 STITCHES.

22 stitches on the back

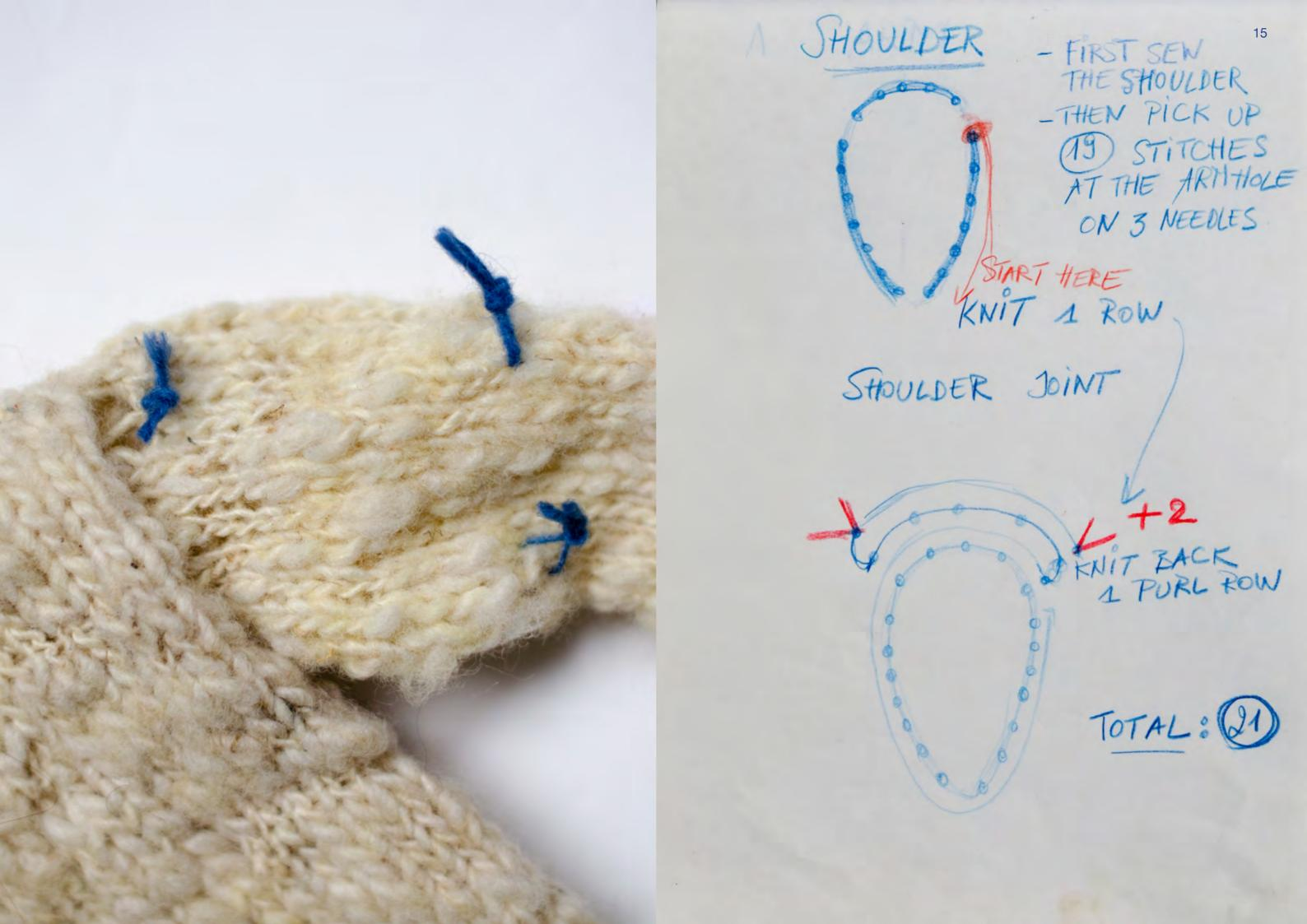
9 FRONT: MINDER 25tirctes on the armpiles on 27cm height, minder for the throat on 28cm, make the shoulders.

BACK: CAST of on 28cm height.















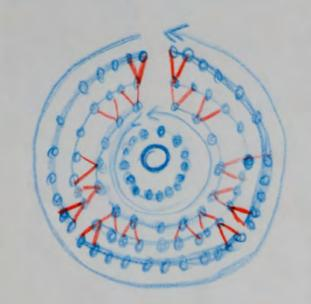


FOOT DREANIZE STICKS: 7/4/4
4 for the heel / 8 for the just HEEL good knitting back purl





28 THE HEAD The laby winth of the skull



CROWN THE HEAD

a chachet needle), put ou 3 needles Kmit 1 CIRCLE

12 make 12 stitches -> 27

3 make 6 sticker -> (33) KNUT & CIRCLE



LABYRINTH of the Josehead

BACK

- organize stitches: 12 = FRONT 10/4 = BACK


12 KNIT BACK 12 forcheord stitches.

KNIT 2 CIRCLES Stitches 16 = FRONT 8/9 = BACK


KNIT & CIRCLES Josehead stitches

3) KNIT back 16 Josephead stitches KNIT 4 CIRCLES

10/11 = BACK







Pickup 5 stitches for each jour of you get as stitches on 2 needles.

I thought TURN 2 stitches in the FRONT middle of the neck and 1 stitch in the BACK middle of the neck.

(2) MAKE the MINDERING to the throat in the circles (Same proces as the ANKE)








THROAT AND "FLOLY WATER FONTS"

OOXXXOO

DCAST OF 3 Middle stitcher In the back neck

STITCHES ON 2 Medles

3 MAKE 2 STITCHES EACH NEEDLE, FOLLOWING THIS PATTERN:



CAST OF ALL QUE STITCHES.



this robot program book is created as an outline for the performance

ROBOT FACTORY

at **M HKA ANTWERP** on 17 November 2016, from 11 A.M. until 8 P.M.

A group of male knitworkers knit together with the artist for the time of one working day in a collaborative marathon-performance. They produce **robots**. The resource for these androids is pure white sheepswool, a soft and organic matter. The construction-method is circular knitting with four needles following the fixed pattern outlined in this book, and seen in the prototype. At the end of the performance the group of robots remains in the space and operates there, each of them laying down on a ready-made **blue tarpaulin**.

These robots will be equiped with A.S. (artificial spirituality). As throughout the collaborative knitting process, the knitworkers spiritually and chemically impregnate the matter by using their concentration. They program the robots this way for a special task which is: **activating humaneness**.

Marie Julia Bollansée, concept, photographs, text, graphic design Albe De Coker, printing, supporting the project

ROBOT FACTORY PROGRAM is published in November 2016 by Marie Julia Bollansée on a limited edition of 50 copies, each numbered and signed.

ISBN 9789090300115

I want to thank the performers: Nadal Perlman, Timo Zündorf, Jack Davey, Adam Galach, Konstantin Haekelsberger, Gerald Spiesel, Brandon Wen, Christoph Ritter, Peter Rudi and David Ring I specially want to thank: Luc De Coker, Hilde Frunt, Walter Van Beirendonck, Liliane Dewachter Sabine Herrygers, M HKA-staff, Mit Hendrickx and Eva Steynen

www.mariejuliabollansee.be marie@mariejuliabollansee.be

© Marie Julia Bollansée 2016

All rights reserved. No part of this publication may be reproduced or transmitted, in any form or by any means, electronic or mechanical, including photocopy, recording, or any other information storage and retrieval system, without the prior permission of the publisher.